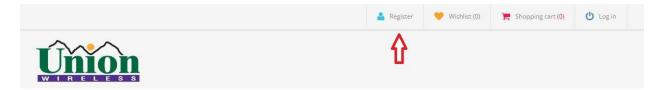
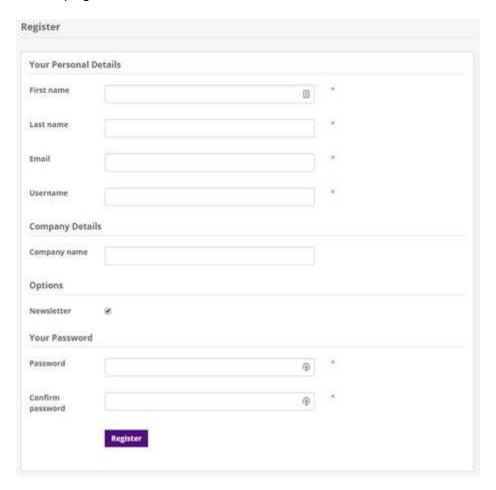

1. Please go to www.unionwireless.com. Select the Register link at the top of the page.



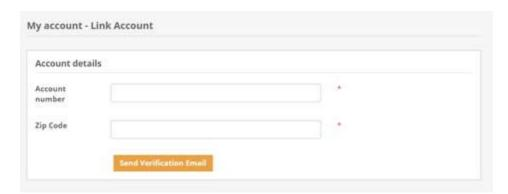
2. Fill out the required information and click the Register button at the bottom of the page.




3. After you submit your registration you will receive an email requesting that you verify the email address used, once you have verified this please click the Activate My Account button.



4. When logging in for the first time you will be directed to the verification page. Please fill in your account number and Zip Code and click the Send Verification Email.



5. Once the verification email is received just click the Approve Account Linking and your account setup is complete.



If you have further questions or concerns, you can reach us 24 hours a day, 7 days a week at 888-926-2273 or you can step into an office during regular business hours.